#### **Telling the Time** Five-Minute Intervals



TT

111



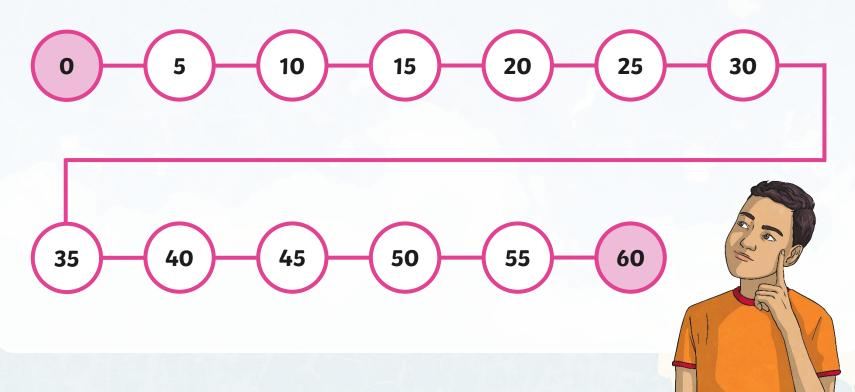
#### At what time do you...



#### **Telling the Time**

When we are telling the time, it is really important to be able to count in 5s.


Can you count in 5s from 0 to 60?



#### **Telling the Time**

#### The big hand on the clock counts the minutes and is called **the minute hand.**

We are going to look now at the minutes **past** the hour.




## When the big hand points to 1, it means...




## When the big hand points to 2, it means...



## When the big hand points to 3, it means...



# When the big hand points to 4, it means...



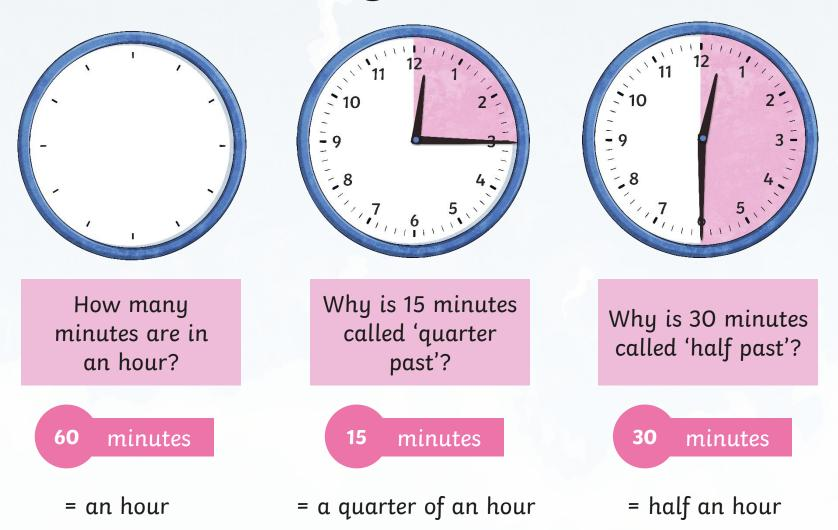
#### When the big hand points to 5, it means...



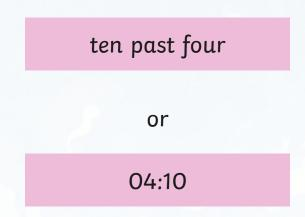
#### When the big hand points to 6, it means...



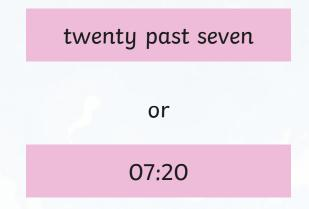
#### **Telling the Time**

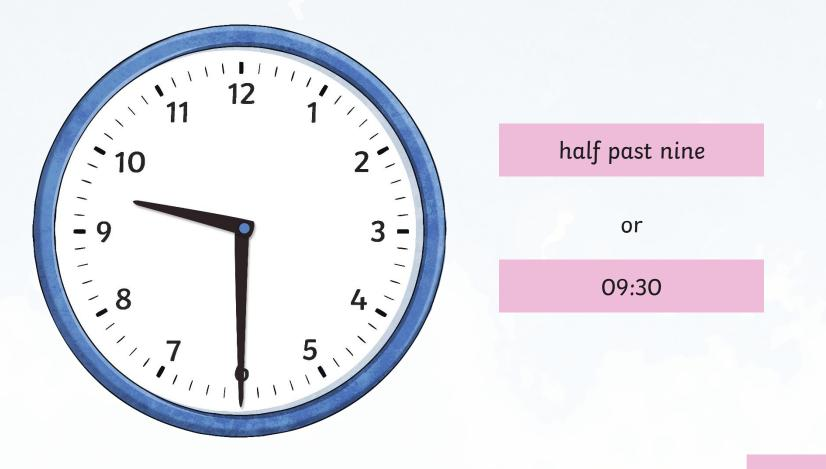




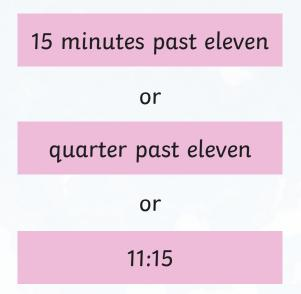













#### **Telling the Time**

Now let's look at the other half of the clock. We are going to look at the minutes **to** the next hour.




#### When the big hand points to 7, it means...



# When the big hand points to 8, it means...



# When the big hand points to 9, it means...



#### When the big hand points to 10, it means...



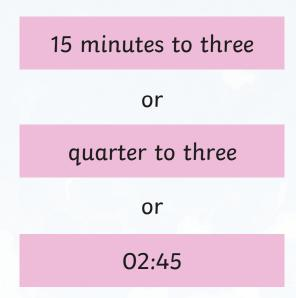
#### When the big hand points to 11, it means...



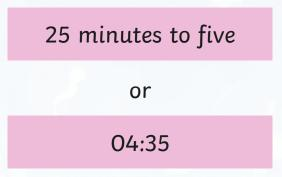
# When the big hand points to 12, it means...



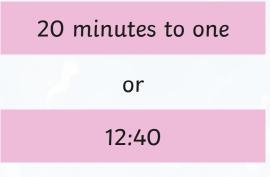












#### Look at the clock in your room. What time is it now?

Now complete the time worksheet.

